# Miami Valley Folk Dancers Metrics Analysis of Ethnic Sunday and Advanced Teaching Sessions

#### 2012 Summary Data

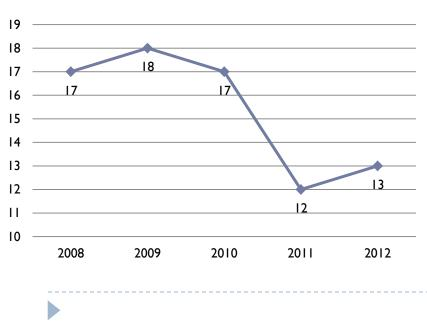
- ▶ 28 different dances taught
- ▶ 13 nationalities represented
- Largest representation of one nationality
  - ▶ 32% Romanian
  - This should not be a surprize due to the Romanian workshop in March, 2012
- ▶ Partner dances taught = 41%
- Non-partner dance taught = 59%
- II club instructors utilized to teach

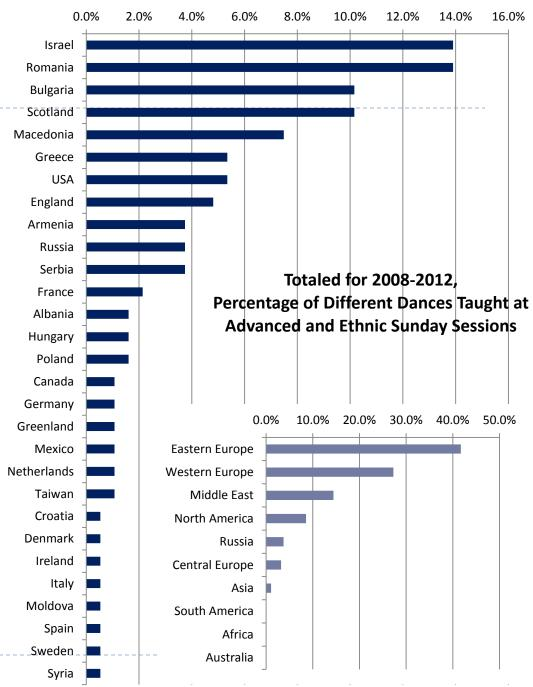


# Five Years By Country

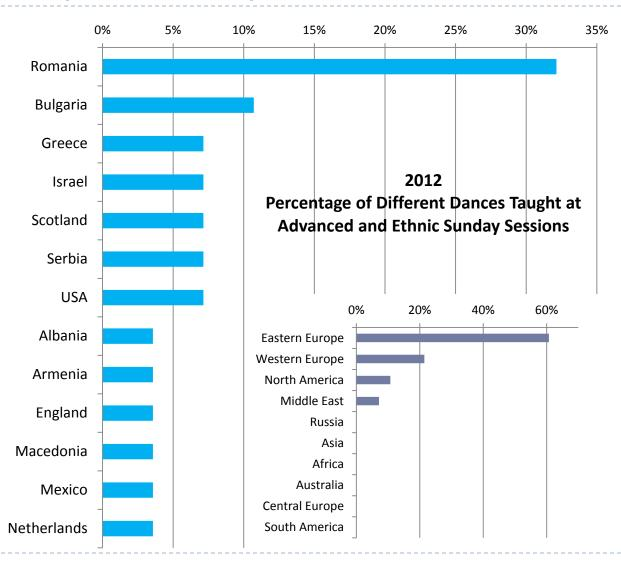
Although individually, Eastern Europe countries are not as strong, when added together, they represent a sizable percentage of teaching.

#### Ethnic Sunday / Advanced Teaching Number of Countries Represented by Year





### 2012 By Country



#### Five Years – Top 5 Countries

## Rankings - Top 5 Countries Represented in Ethnic Sunday/Advanced Teaching Each Year

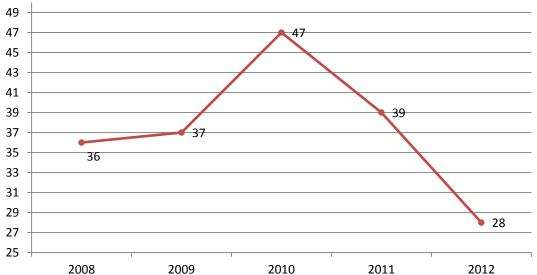
Country	FIVE Yrs	Country	2008	Country	2009	Country	2010	Country	2011	Country	2012
Israel	14%	Israel	14%	Romania	13%	Bulgaria	15%	Israel	21%	Romania	32%
Romania	14%	Scotland	11%	Bulgaria Baria	11%	Israel	15%	Macedonia	15%	Bulgaria	11%
Bulgaria	10%	Macedonia	8%	Israel	9%	Romania	13%	Romania	13%	Greece	7%
Scotland	10%	USA	8%	Scotland	9%	Scotland	9%	Scotland	13%	Israel	7%
Macedonia	7%	Armenia	6%	England	6%	USA	9%	Greece	10%	Scotland	7%



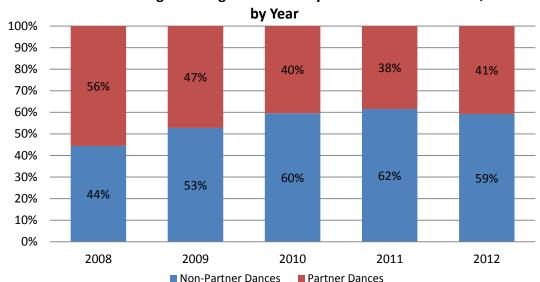
#### All Years

- One might wonder why fewer dances were taught in 2008 & 2009, but when compared to the Non-Partner to Partner percentage, it makes sense.
- It takes more time to teach couple and set dances.
- The reduction in 2011 probably reflects the decision to discontinue
   9 pm teaching on the last Thursday of the month.
- The further reduction in 2012 is a result of fewer dances taught at Ethnic Sundays and multiple reviews of dances

#### Number of Different Dances Taught During Ethnic Sunday and Advanced Sessions, by Year (does not include Workshops)

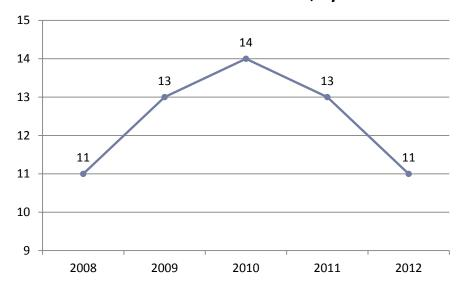


#### Percentage of Non-Partner vs Partner Dances of Dances Taught During Ethnic Sunday and Advanced Sessions,

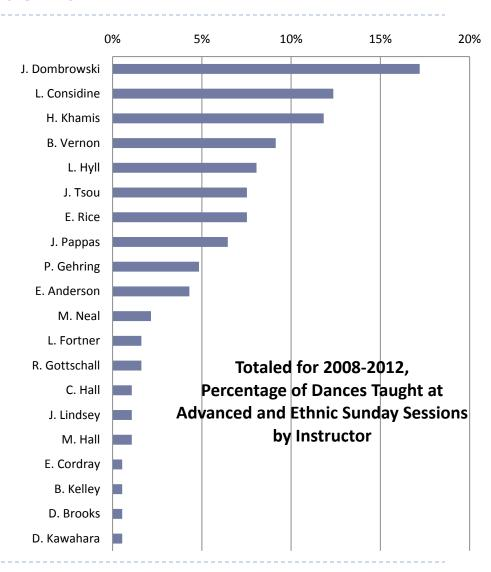


#### Five Years - Instructors

#### Ethnic Sunday and Advanced Teaching Number of Instructors Used, by Year



20 different instructors have been utilized in the past 5 years.





#### 2012 - Instructor Utilization

